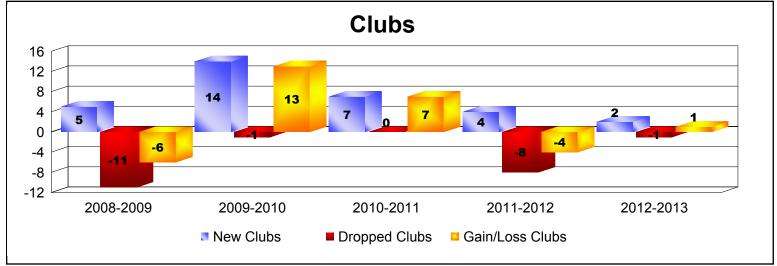
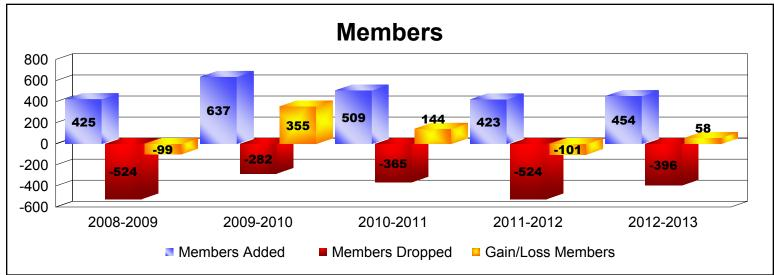
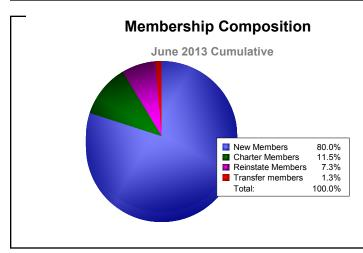
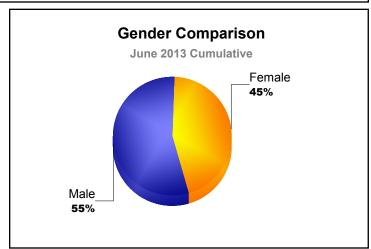
District H 1 As of June 2013 Cumulative

Year	New Clubs	Dropped Clubs	Gain/ Loss Clubs	New Members	Charter Members	Reinstate Members	Transfer Members	Total Member Added	Total Members Dropped	Gain/ Loss Members
2008-2009	5	-11	-6	201	114	101	9	425	-524	-99
2009-2010	14	-1	13	255	314	67	1	637	-282	355
2010-2011	7	0	7	241	195	63	10	509	-365	144
2011-2012	4	-8	-4	238	124	60	1	423	-524	-101
2012-2013	2	-1	1	363	52	33	6	454	-396	58
Average	6	-4	2	260	160	65	5	490	-418	71









MBR0065 Page 1 of 1 9/12/2013 11:21:42AM